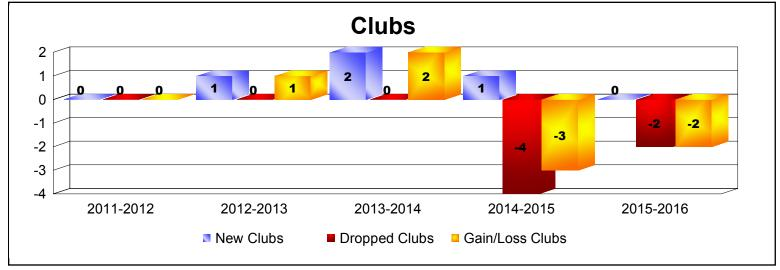
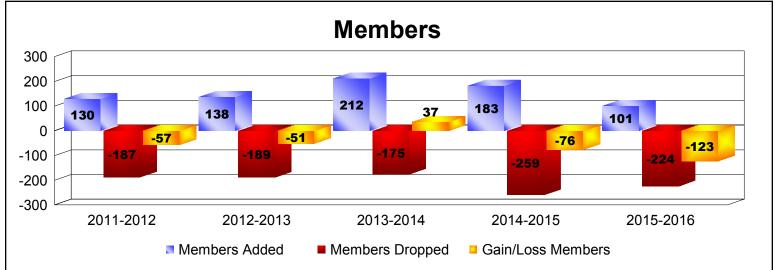
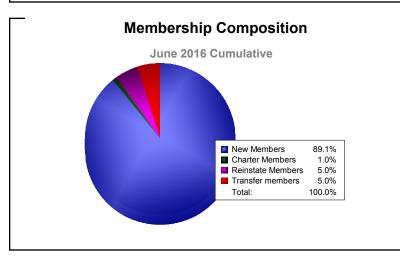
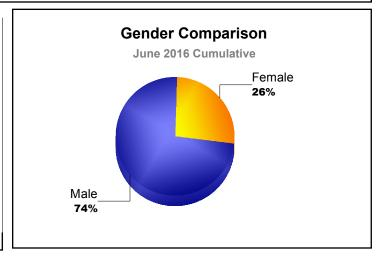
District 16 N As of June 2016 Cumulative

Year	New Clubs	Dropped Clubs	Gain/ Loss Clubs	New Members	Charter Members	Reinstate Members	Transfer Members	Total Member Added	Total Members Dropped	Gain/ Loss Members
2011-2012	0	0	0	121	0	7	2	130	-187	-57
2012-2013	1	0	1	103	26	6	3	138	-189	-51
2013-2014	2	0	2	138	47	21	6	212	-175	37
2014-2015	1	-4	-3	149	30	4	0	183	-259	-76
2015-2016	0	-2	-2	90	1	5	5	101	-224	-123
Average	1	-1	0	120	21	9	3	153	-207	-54









MBR0065 Page 1 of 1 9/15/2016 10:45:03AM